
## Pullman

## PLVN12

Pullman Double Vanity with Tapered Legs and Hardware with SALV26 Sinks and Slab 67" x 22 1/2" x 34 1/2" with 4" x 3/4" Backsplash



## SHOWN IN PULLMAN DOUBLE VANITY WITH TAPERED LEGS AND HARDWARE WITH SALV26 SINKS AND SLAB 67" X 22 1/2" X 34 1/2" WITH 4" X 3/4" BACKSPLASH | PLVN12

#### **INSPIRATION**

A custom, layered look that transcends eras. Our exclusive design references iconic campaign furniture & Regency forms, with hand-applied metalwork & integrated hardware.

#### **TECHNICAL DETAILS**

Adjustable Levelers Feet: N Depth To Overflow: 114 mm Drain Hole Depth: 44 mm Drain Hole Diameter: 44 mm Fittings Hole Depth: 32 mm Fittings Hole Diameter: 35 mm Overflow Opening: Yes Primary Material: Wood

**CODES & STANDARDS** 

**PRODUCT FEATURES** 

Designed by and exclusive to Waterworks

Vanity with three drawers and Integrated Hardware; specify Brass or Nickel when ordering

Stocked in Clear Oak, Antique Walnut Finish or Factory Finished in Chalk, Driftwood, Midnight, Steel, Franklin Gray, or Whisper Includes Saxby sinks and choice of stocked stone tops in Carrara or Arabescato

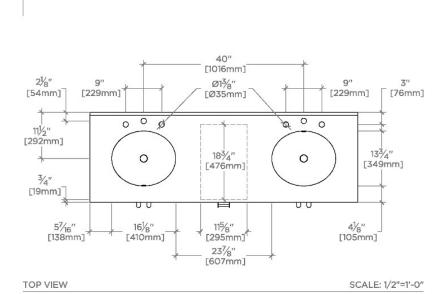
Install with or without backsplash (included)

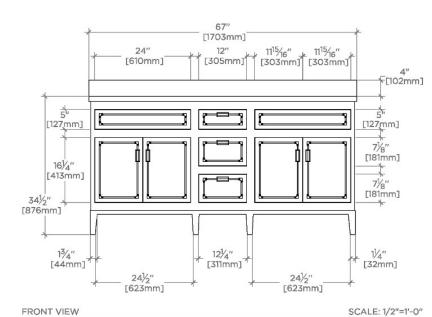
CERTIFICATIONS

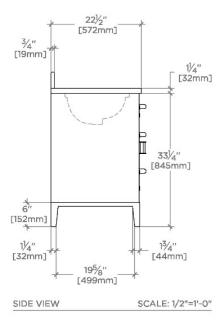
**PRODUCT (NOTES)** 

## Pullman

# Pullman Double Vanity with Tapered Legs and Hardware with SALV26 Sinks and Slab 67" x 22 1/2" x 34 1/2" with 4" x 3/4" Backsplash







### PLVN12