PULLMAN

PLVN12

Pullman Double Vanity with Tapered Legs and Hardware with SALV26 Sinks and Slab 67" x 22 1/2" x 34 1/2" with 4" x 3/4" Backsplash



SHOWN IN PULLMAN DOUBLE VANITY WITH TAPERED LEGS AND HARDWARE WITH SALV26 SINKS AND SLAB 67" X 22 1/2" X 34 1/2" WITH 4" X 3/4" BACKSPLASH | PLVN12

INSPIRATION

A custom, layered look that transcends eras. Our exclusive design references iconic campaign furniture & Regency forms, with hand-applied metalwork & integrated hardware.

CODES & STANDARDS

PRODUCT FEATURES

Designed by and exclusive to Waterworks

Vanity with three drawers and Integrated Hardware; specify Brass or Nickel when ordering

Stocked in Clear Oak, Antique Walnut Finish or Factory Finished in Chalk, Driftwood, Midnight, Steel, Franklin Gray, or Whisper Includes Saxby sinks and choice of stocked stone tops in Carrara or Arabescato

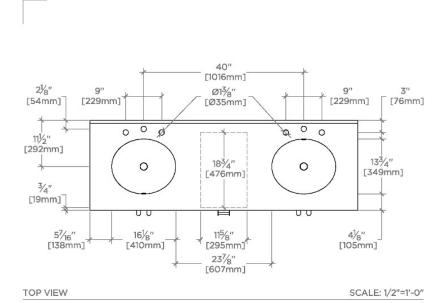
Install with or without backsplash (included)

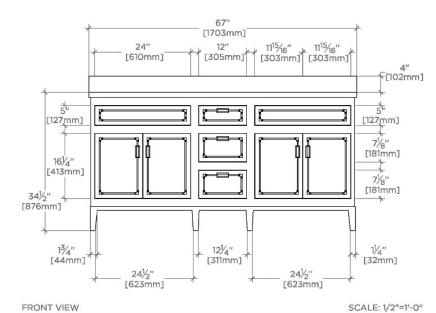
CERTIFICATIONS

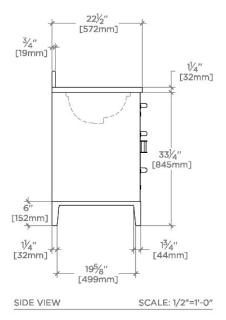
PRODUCT (NOTES)

PULLMAN

Pullman Double Vanity with Tapered Legs and Hardware with SALV26 Sinks and Slab 67" x 22 1/2" x 34 1/2" with 4" x 3/4" Backsplash







PRODUCT SUPPORT 800.927.2120 OPT 2 | WATERWORKS.COM

PLVN12