
WATERWORKS

HENRY HKM401

Henry One Hole Bar Faucet with Cross Handle



TECHNICAL DETAILS

ADA Compliance: Yes

Deck Thickness Maximum: 2 5/8" Deck Thickness Minimum: 1/4" Fittings Hole Diameter: 1 3/8" Handle Turn Angle: Quarter Turn Inlet Connection Size: 3/8"

Inlet Connection Type: Compression Connection Hoses

Number Of Holes: One Hole

Primary Material: Brass

Restricted Maximum Flow Rate: 1.2 gpm

Spout Swivel: N

Valve Material: Brass and Ceramic Water Pressure Maximum: 85.0 psi Water Pressure Minimum: 20.0 psi Water Pressure Recommended: 45.0 psi

SHOWN IN HENRY ONE HOLE BAR FAUCET WITH CROSS HANDLE | HKM401

INSPIRATION

Influenced by the connection of industry and art Henry easily transitions between modern, traditional, utilitarian and classic settings.

CODES & STANDARDS

HKM401X, NSF/ANSI/CAN 61:Q < 1, NSF/ANSI/CAN 372, ASME A112.18.1/CSA B125.1, CEC, DOE, State of MA

PRODUCT FEATURES

Cross Handle

Stocked in Chrome, Nickel, Brass and Dark Nickel

Available in 1.2gpm (4.5L/min)

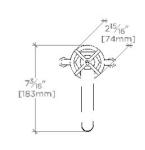
CERTIFICATIONS



PRODUCT (NOTES)

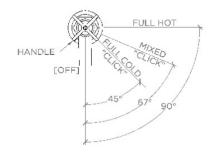
HENRY HKM401

Henry One Hole Bar Faucet with Cross Handle



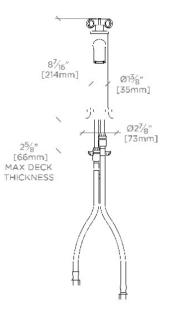
TOP VIEW

SCALE: 1/2"=1'-0"

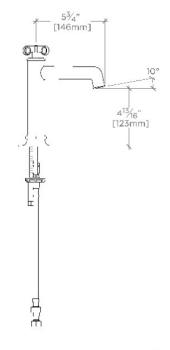


HANDLE OPERATION

SCALE: 1½"=1'-0"



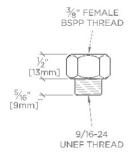
SCALE: 11/2"=1'-0"



SIDE VIEW SCALE: 1½"=1'-0"







NOT TO SCALE

FRONT VIEW