





Penny Tile is a line with unique hydrophilic coating which provides wall and floor tiles with revolutionary properties. Selective range of unique color palette is available in both strong and soft color blends as well as white, black and cream.



MOSAIC



1" Penny Mosaic



1/2" Penny Mosaic



PALETTE



* Available in matte ° Not available in 1/2" See variation chart on page 5



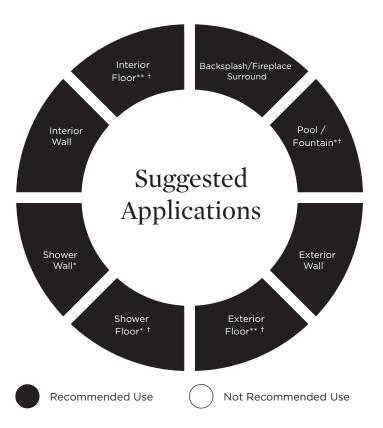
	Availability			Floor Use Rating		
Color Name	.5 Diameter Glossy	1" Diameter Glossy	1" Diameter Matte **	.5 Diameter Glossy *	1" Diameter Glossy *	1" Diameter Matte * **
Alum		×	×		3	4
Armour	X	×	×	3	3	4
Atlantis		×	X		2	3
Black	X	×	×	2	2	2
Bronca	X	×		1	1	
Gulf	X	×	×	2	2	3
Haze		×	×		3	4
Iceberg	X	×	×	3	3	4
Latte	X	×		3	3	
Nautilus	X	×		2	2	
Pewter	X	×		3	3	
Sand	X	×	×	3	3	4
Seafoam	X	×		3	3	
Skye	X	×	×	3	3	4
Smoke	X	×		2	2	

*Floor Use Rating

- 1. Not Acceptable For Floor Use
- 2. Acceptable For Light Traffic Areas Such As Bathrooms
- 3. Acceptable For Medium Traffic Areas Such As Kitchens
- 4. Acceptable For High Traffic Areas Such As Hallways

^{**} Matte finish contains a non-slip finish (please refer to application and uses for floor use ratings)

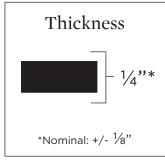




V1 V2 V3 V4 V5 1. MINIMAL, IF ANY COLOR VARIATION 2. SLIGHT COLOR VARIATION CAN BE EXPECTED 3. A MEDIUM RANGE OF COLOR VARIATION IS TYPICAL; DARKER AND LIGHTER TONES ARE EVIDENT 4. CONSIDERABLE COLOR VARIATION IS TYPICAL; FROM DARKS TO LIGHTS AND SOME TONE CHANGES 5. EXTREME COLOR VARIATION CAN BE EXPECTED - THE RANGE IS OFTEN DIFFERING BUT COMPLEMENTARY

Application Notes

- * Suitable for use in wet environments, including steam showers, if properly installed, sealed, and maintained
- ** Floor application varies by size/color/ finish (see floor use rating chart). For commercial applications, please inquire.
- † Suitable for all colors EXCEPT Bronca



Suggested Grout Lines

per mosaic sheet

Installation / Maintenance

- WATERWORKS ASSUMES NO RESPONSIBILITY FOR INSTALLATION
- Installation constitutes acceptance.
- Tile should be installed by a licensed and experienced tile setter.
- Refer to TCNA (Tile Council of North America) or ANSI standards for installation guidelines.
- All tile must be inspected PRIOR to installation.
- Dry lay tile prior to installation to allow for blending of color variation.
- Seal grout after installation and maintain regularly.