


Claypaper




Painterly, fluid brushstrokes wash over Claypaper tile. Each piece is hand-painted in soft colors, creating a gentle and varied artistic effect that partners well with many other surfaces.



Claypaper

HANDMADE FIELD TILE



*Note: Coordinating bullnose available

**Note: Handmade field tile can be tape faced for an additional charge



Claypaper

HANDMADE MOSAICS



2" Hexagon Mosaic



2" x 2" Stacked Mosaic



2" x 2" Staggered Mosaic



11/4" x 23/8" Stacked Mosaic



11/4" x 2 3/8" Staggered Mosaic



1" x 4" Chevron Mosaic



WATERWORKS

Claypaper

TRIM





WATERWORKS

Claypaper

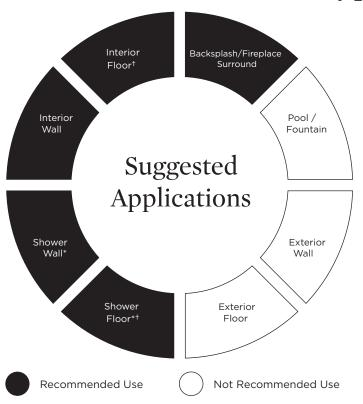
PALETTE






WATERWORKS

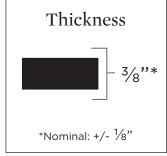
Claypaper

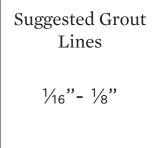


Application Notes

- * Suitable for use in wet environments, if properly installed, sealed, and maintained
- † Handmade field tile and mosaics only







Installation / Maintenance

- WATERWORKS ASSUMES NO RESPONSIBILITY FOR INSTALLATION
- Installation constitutes acceptance.
- Tile should be installed by a licensed and experienced tile setter.
- Refer to TCNA (Tile Council of North America) or ANSI standards for installation guidelines.
- All tile must be inspected PRIOR to installation.
- Dry lay tile prior to installation to allow for blending of color variation.
- Seal tile PRIOR to grouting. Dark grout can stain crackle tile.
- Waterworks recommends a grouted test panel prior to installation to understand final appearance of grouted materials.
- Re-seal tile and grout after installation and maintain regularly.